North Dakota Totals Statistics

Year	# of CUs	# of Members	Savings ($)	Loans ($)	Reserves ($)*	Assets ($)
1939	30	3,379	137,013	131,992	6,165	154,980
1940	87	7,561	250,133	197,000	402,036	288,487
1941	115	8,578	387,352	209,000	104,336	441,834
1942	114	8,602	269,282	146,339	107,020	295,198
1943	135	10,331	303,312	114,000	249,609	328,000
1944	97	10,589	1,560,501	120,513	396,166	1,617,913
1945	93	11,766	2,153,649	140,722	703,320	2,233,424
1946	92	11,420	2,996,741	187,038	980,200	3,110,472
1947	90	12,804	4,190,873	286,642	1,600,501	4,326,210
1948	88	14,000	4,370,128	418,607	1,990,305	4,620,708
1949	90	14,783	4,475,792	504,153	2,263,243	4,735,993
1950	91	15,957	4,540,248	650,778	2,269,520	4,826,465
1951	90	16,708	4,907,868	694,566	2,106,499	5,249,279
1952	89	18,356	5,468,802	950,778	3,019,029	5,854,033
1953	96	20,217	6,066,222	1,265,293	3,164,175	6,560,228
1954	105	22,564	6,955,678	1,521,612	3,600,472	7,489,928
1955	106	23,626	7,693,494	1,873,341	4,166,652	8,352,542
1956	111	25,002	8,716,891	2,302,555	4,731,846	9,468,816
1957	113	27,590	10,010,896	2,738,223	5,662,512	10,865,362
1958	114	29,520	11,682,614	3,065,687	6,818,759	12,608,615
1959	123	31,176	12,719,891	3,337,489	8,970,463	14,060,415
1960	124	33,832	13,834,227	3,786,076	9,728,158	15,368,600
1961	124	38,143	15,299,959	4,102,711	10,658,368	17,023,409
1962	122	40,086	17,255,967	4,272,647	12,006,457	19,130,398
1963	122	43,598	19,982,362	5,258,775	13,988,200	22,270,220
1964	122	47,356	22,994,436	6,144,898	16,613,452	25,956,317
1965	122	50,727	25,910,061	7,487,085	18,832,929	29,232,216
1966	127	54,087	28,260,030	8,207,517	20,686,459	32,151,144
1967	132	60,581	29,037,637	9,269,892	23,474,482	36,415,451
1968	130	61,509	31,886,897	10,679,819	25,209,654	40,427,842
1969	128	66,929	38,622,310	12,824,228	27,704,679	44,750,417
1970	122	71,554	42,943,412	14,996,408	29,983,729	50,197,229
1971	123	77,591	49,581,707	19,193,515	33,996,691	60,530,550
1972	118	84,835	62,796,289	21,855,440	41,413,307	72,572,999
1973	114	93,451	74,155,595	22,891,005	46,696,087	82,555,061
1974	111	97,724	84,102,429	25,527,985	51,159,077	93,687,669
1975	111	105,470	103,207,776	29,654,519	66,968,622	113,565,958
1976	109	118,300	122,690,042	36,030,108	81,169,545	138,690,761
1977	103	135,315	144,070,884	42,663,483	104,279,295	169,379,501
1978	99	147,071	170,674,119	46,342,707	123,819,103	197,666,941
1979	99	143,564	199,824,342	44,096,030	148,634,491	222,811,925
1980	94	133,960	233,885,285	33,995,255	153,217,528	254,021,141
1981	90	138,473	245,450,777	34,439,250	150,488,097	268,321,113
1982	91	138,255	269,841,377	35,990,770	147,206,411	290,965,416
1983	90	140,283	294,246,548	40,612,761	157,703,251	315,251,492
1984	89	144,498	326,053,864	48,774,048	175,590,652	353,971,968
1985	89	149,628	364,519,978	55,079,543	187,698,129	394,572,736
1986	86	152,709	406,337,629	60,432,279	195,604,323	437,513,833
1987	87	158,124	429,684,979	67,214,621	211,820,343	468,681,661
1988	85	161,556	448,580,159	78,817,307	218,289,038	496,619,342
1989	84	160,512	456,050,201	78,020,422	227,759,471	493,795,953
1990	83	161,533	485,769,239	83,648,780	238,257,818	538,315,149
1991	78	156,228	507,353,102	81,741,202	255,777,093	547,203,800
1992	74	157,674	541,247,956	89,506,832	272,666,278	586,598,641
1993	71	160,950	583,018,198	101,337,928	313,229,012	639,510,636
1994	70	164,817	590,431,461	117,645,664	384,975,588	668,492,044
1995	69	168,622	660,602,947	132,439,620	438,541,447	733,421,359
1996	69	172,993	706,561,529	151,188,863	495,223,585	791,815,448
1997	69	176,630	765,544,642	170,481,268	553,568,030	860,848,985
1998	69	180,224	834,730,277	182,911,071	587,153,933	938,372,016
1999	66	182,815	883,515,553	204,226,938	621,969,942	998,827,945
2000	65	185,541	925,526,598	228,936,455	688,409,222	1,053,470,472
2001	64	190,057	1,063,067,422	240,382,800	725,395,875	1,199,661,533
2002	62	191,467	1,127,874,220	251,208,727	766,444,027	1,267,450,158
2003	61	193,643	1,201,792,636	269,648,136	800,054,858	1,358,112,568
2004	60	193,951	1,248,445,266	290,393,022	880,858,443	1,424,241,790
2005	56	195,464	1,313,601,239	315,581,661	964,127,366	1,513,100,981
2006	53	198,767	1,418,641,385	343,706,765	1,030,005,109	1,625,047,734
2007	53	200,555	1,560,385,896	356,164,015	1,087,419,725	1,793,866,502
2008	51	201,056	1,694,528,919	374,285,975	1,201,546,887	1,944,586,155
2009	48	201,428	1,880,002,192	407,256,088	1,307,538,298	2,153,195,097
2010	47	202,181	2,049,898,232	437,985,668	1,395,399,245	2,341,841,453
2011	42	204,253	2,330,739,392	477,653,212	1,511,550,633	2,641,496,294
2012	41	210,197	2,585,674,525	533,982,690	1,751,052,518	2,946,231,909
2013	39	212,819	2,738,395,877	574,130,251	1,882,329,678	3,121,417,991
2014	38	215,582	2,913,736,613	623,577,257	2,094,549,899	3,337,241,012

* Beginning 1990, Reserves includes undivided earnings.

North Dakota State Statistics

Year	# of CUs	# of Members	Savings ($)	Loans ($)	Reserves ($)*	Assets ($)
1939						
1940	48	2,900	43,133		402,036	58,487
1941	81	3,806	150,572		104,336	173,834
1942	79	3,732			93,142	
1943	102	5,721			249,609	
1944	68	6,175	1,227,320	14,296	380,595	1,261,470
1945	65	7,565	1,764,585	22,238	686,961	1,815,418
1946	65	7,273	2,547,632	32,459	962,196	2,634,173
1947	63	8,514	3,666,994	55,432	1,581,703	3,766,399
1948	61	9,507	3,810,992	57,887	1,968,511	4,019,031
1949	64	10,160	3,790,888	57,922	2,238,129	4,003,202
1950	62	10,656	3,797,676	82,070	2,239,023	4,020,576
1951	60	11,105	4,057,406	97,169	2,071,349	4,326,759
1952	58	12,227	4,399,638	112,943	2,976,934	4,684,902
1953	64	13,508	4,774,948	130,364	3,114,246	5,143,752
1954	72	15,103	5,345,606	182,041	3,536,458	5,730,104
1955	74	15,549	5,807,707	203,529	4,089,034	6,249,106
1956	80	16,722	6,411,753	233,343	4,633,397	6,922,263
1957	83	18,658	7,210,540	265,057	5,544,910	7,762,315
1958	85	20,144	8,344,034	312,443	6,680,046	8,968,868
1959	91	21,505	9,446,625	315,957	8,826,513	10,304,320
1960	92	23,779	10,295,756	416,528	9,562,545	11,378,428
1961	92	26,958	11,352,704	453,809	10,464,354	12,534,686
1962	91	28,364	12,853,120	533,057	11,788,260	14,297,104
1963	91	30,371	14,627,221	630,751	13,716,709	16,345,609
1964	90	33,031	16,679,436	725,898	16,279,452	19,015,317
1965	92	35,272	18,562,061	830,085	18,410,929	21,066,216
1966	94	37,595	20,760,030	996,517	20,202,459	23,490,144
1967	98	41,910	20,659,637	1,208,892	22,873,482	26,745,451
1968	97	42,400	22,215,897	1,357,819	24,597,582	29,282,842
1969	97	45,781	27,356,310	1,539,228	26,911,679	31,702,417
1970	92	47,353	29,196,412	1,760,408	29,082,729	34,475,229
1971	94	49,591	32,264,707	1,910,515	32,906,691	39,783,550
1972	90	56,190	43,412,289	2,379,440	40,164,307	50,102,999
1973	86	63,200	52,344,595	2,764,005	45,288,087	58,252,061
1974	83	67,139	61,191,429	3,227,985	49,830,077	68,056,669
1975	82	72,929	76,296,482	3,633,952	65,675,622	83,411,848
1976	79	81,319	91,917,042	4,223,108	79,571,545	102,969,761
1977	73	93,258	109,704,884	5,132,483	102,546,295	127,998,501
1978	70	100,729	132,780,119	6,505,707	122,088,103	153,372,941
1979	70	105,770	160,884,342	7,673,030	146,851,491	179,290,925
1980	68	97,950	199,033,285	8,137,255	151,688,528	216,443,141
1981	64	101,873	209,897,777	9,030,250	148,866,097	229,396,113
1982	65	101,916	230,041,377	9,269,770	145,277,411	247,122,416
1983	64	102,954	248,748,548	10,040,761	155,396,251	265,048,492
1984	63	106,060	277,057,116	11,483,337	172,875,414	299,078,474
1985	63	111,246	309,454,544	15,298,804	184,502,091	333,137,193
1986	61	114,270	341,295,511	16,138,982	192,256,328	365,265,033
1987	62	119,182	358,560,265	15,548,868	208,143,476	390,085,388
1988	60	120,465	372,082,750	20,038,628	213,687,558	411,849,147
1989	59	119,204	380,666,339	17,678,251	224,027,338	410,215,965
1990	58	120,636	407,644,221	25,972,284	232,172,741	452,929,096
1991	54	120,624	428,960,851	28,995,918	248,629,410	460,552,506
1992	51	122,446	456,303,979	34,175,306	264,245,726	492,213,160
1993	48	125,072	494,237,392	41,421,079	303,602,657	540,217,648
1994	47	128,023	498,941,215	45,253,209	374,361,910	565,017,389
1995	46	130,666	560,453,864	53,976,641	426,612,419	620,303,982
1996	46	134,336	603,235,395	62,801,633	481,679,290	673,792,134
1997	45	136,568	649,609,991	71,024,414	538,436,944	727,599,933
1998	45	138,709	707,676,431	78,611,150	570,567,801	793,823,454
1999	43	140,641	746,202,640	86,253,813	603,907,454	842,527,599
2000	42	142,170	782,259,217	95,147,141	668,475,183	888,733,792
2001	41	145,473	889,213,285	102,976,660	703,686,120	1,002,816,007
2002	39	146,119	934,848,061	103,752,600	742,135,461	1,048,296,266
2003	39	147,965	991,274,382	116,408,260	773,342,640	1,118,868,672
2004	39	147,940	1,028,789,647	127,378,517	851,516,819	1,173,442,297
2005	36	150,207	1,095,279,941	140,150,767	932,798,703	1,259,189,173
2006	33	152,647	1,183,315,912	152,090,290	996,342,884	1,354,459,496
2007	33	153,978	1,301,922,782	165,500,712	1,051,433,679	1,496,918,639
2008	31	155,057	1,421,206,298	177,557,636	1,164,032,840	1,628,656,889
2009	29	156,442	1,572,600,876	188,306,063	1,269,520,474	1,806,110,535
2010	28	156,359	1,711,483,878	207,114,599	1,356,025,067	1,961,991,923
2011	24	158,281	1,942,869,093	228,509,489	1,469,932,964	2,209,562,261
2012	23	163,257	2,168,617,236	259,135,268	1,706,368,493	2,482,324,527
2013	21	165,714	2,303,817,097	282,509,733	1,834,783,352	2,632,820,751
2014	21	170,982	2,477,416,405	317,396,421	2,045,206,188	2,849,729,593

* Beginning 1990, Reserves includes undivided earnings.

North Dakota Federal Statistics

Year	# of CUs	# of Members	Savings ($)	Loans ($)	Reserves ($)*	Assets ($)
1939	30	3,379	137,013	131,992	6,165	154,980
1940	39	4,661	207,000	197,000		230,000
1941	34	4,772	236,780	209,000		268,000
1942	35	4,870	269,282	146,339	13,878	295,198
1943	33	4,610	303,312	114,000		328,000
1944	29	4,414	333,181	106,217	15,571	356,443
1945	28	4,201	389,064	118,484	16,359	418,006
1946	27	4,147	449,109	154,579	18,004	476,299
1947	27	4,290	523,879	231,210	18,798	559,811
1948	27	4,493	559,136	360,720	21,794	601,677
1949	26	4,623	684,904	446,231	25,114	732,791
1950	29	5,301	742,572	568,708	30,497	805,889
1951	30	5,603	850,462	597,397	35,150	922,520
1952	31	6,129	1,069,164	837,835	42,095	1,169,131
1953	32	6,709	1,291,274	1,134,929	49,929	1,416,476
1954	33	7,461	1,610,072	1,339,571	64,014	1,759,824
1955	32	8,077	1,885,787	1,669,812	77,618	2,103,436
1956	31	8,280	2,305,138	2,069,212	98,449	2,546,553
1957	30	8,932	2,800,356	2,473,166	117,602	3,103,047
1958	29	9,376	3,338,580	2,753,244	138,713	3,639,747
1959	32	9,671	3,273,266	3,021,532	143,950	3,756,095
1960	32	10,053	3,538,471	3,369,548	165,613	3,990,172
1961	32	11,185	3,947,255	3,648,902	194,014	4,488,723
1962	31	11,722	4,402,847	3,739,590	218,197	4,833,294
1963	31	13,227	5,355,141	4,628,024	271,491	5,924,611
1964	32	14,325	6,315,000	5,419,000	334,000	6,941,000
1965	30	15,455	7,348,000	6,657,000	422,000	8,166,000
1966	33	16,492	7,500,000	7,211,000	484,000	8,661,000
1967	34	18,671	8,378,000	8,061,000	601,000	9,670,000
1968	33	19,109	9,671,000	9,322,000	612,072	11,145,000
1969	31	21,148	11,266,000	11,285,000	793,000	13,048,000
1970	30	24,201	13,747,000	13,236,000	901,000	15,722,000
1971	29	28,000	17,317,000	17,283,000	1,090,000	20,747,000
1972	28	28,645	19,384,000	19,476,000	1,249,000	22,470,000
1973	28	30,251	21,811,000	20,127,000	1,408,000	24,303,000
1974	28	30,585	22,911,000	22,300,000	1,329,000	25,631,000
1975	29	32,541	26,911,294	26,020,567	1,293,000	30,154,110
1976	30	36,981	30,773,000	31,807,000	1,598,000	35,721,000
1977	30	42,057	34,366,000	37,531,000	1,733,000	41,381,000
1978	29	46,342	37,894,000	39,837,000	1,731,000	44,294,000
1979	29	37,794	38,940,000	36,423,000	1,783,000	43,521,000
1980	26	36,010	34,852,000	25,858,000	1,529,000	37,578,000
1981	26	36,600	35,553,000	25,409,000	1,622,000	38,925,000
1982	26	36,339	39,800,000	26,721,000	1,929,000	43,843,000
1983	26	37,329	45,498,000	30,572,000	2,307,000	50,203,000
1984	26	38,438	48,996,748	37,290,711	2,715,238	54,893,494
1985	26	38,382	55,065,434	39,780,739	3,196,038	61,435,543
1986	25	38,439	65,042,118	44,293,297	3,347,995	72,248,800
1987	25	38,942	71,124,714	51,665,753	3,676,867	78,596,273
1988	25	41,091	76,497,409	58,778,679	4,601,480	84,770,195
1989	25	41,308	75,383,862	60,342,171	3,732,133	83,579,988
1990	25	40,897	78,125,018	57,676,496	6,085,077	85,386,053
1991	24	35,604	78,392,251	52,745,284	7,147,683	86,651,294
1992	23	35,228	84,943,977	55,331,526	8,420,552	94,385,481
1993	23	35,878	88,780,806	59,916,849	9,626,355	99,292,988
1994	23	36,794	91,490,246	72,392,455	10,613,678	103,474,655
1995	23	37,956	100,149,083	78,462,979	11,929,028	113,117,377
1996	23	38,657	103,326,134	88,387,230	13,544,295	118,023,314
1997	24	40,062	115,934,651	99,456,854	15,131,086	133,249,052
1998	24	41,515	127,053,846	104,299,921	16,586,132	144,548,562
1999	23	42,174	137,312,913	117,973,125	18,062,488	156,300,346
2000	23	43,371	143,267,381	133,789,314	19,934,039	164,736,680
2001	23	44,584	173,854,137	137,406,140	21,709,755	196,845,526
2002	23	45,348	193,026,159	147,456,127	24,308,566	219,153,892
2003	22	45,678	210,518,254	153,239,876	26,712,218	239,243,896
2004	21	46,011	219,655,619	163,014,505	29,341,624	250,799,493
2005	20	45,257	218,321,298	175,430,894	31,328,663	253,911,808
2006	20	46,120	235,325,473	191,616,475	33,662,225	270,588,238
2007	20	46,577	258,463,114	190,663,303	35,986,046	296,947,863
2008	20	45,999	273,322,621	196,728,339	37,514,047	315,929,266
2009	19	44,986	307,401,316	218,950,025	38,017,824	347,084,562
2010	19	45,822	338,414,354	230,871,069	39,374,178	379,849,530
2011	18	45,972	387,870,299	249,143,723	41,617,669	431,934,033
2012	18	46,940	417,057,289	274,847,422	44,684,025	463,907,382
2013	18	47,105	434,578,780	291,620,518	47,546,326	488,597,240
2014	17	44,600	436,320,208	306,180,836	49,343,711	487,511,419

* Beginning 1990, Reserves includes undivided earnings.

Number of North Dakota Credit Unions
1939-2014

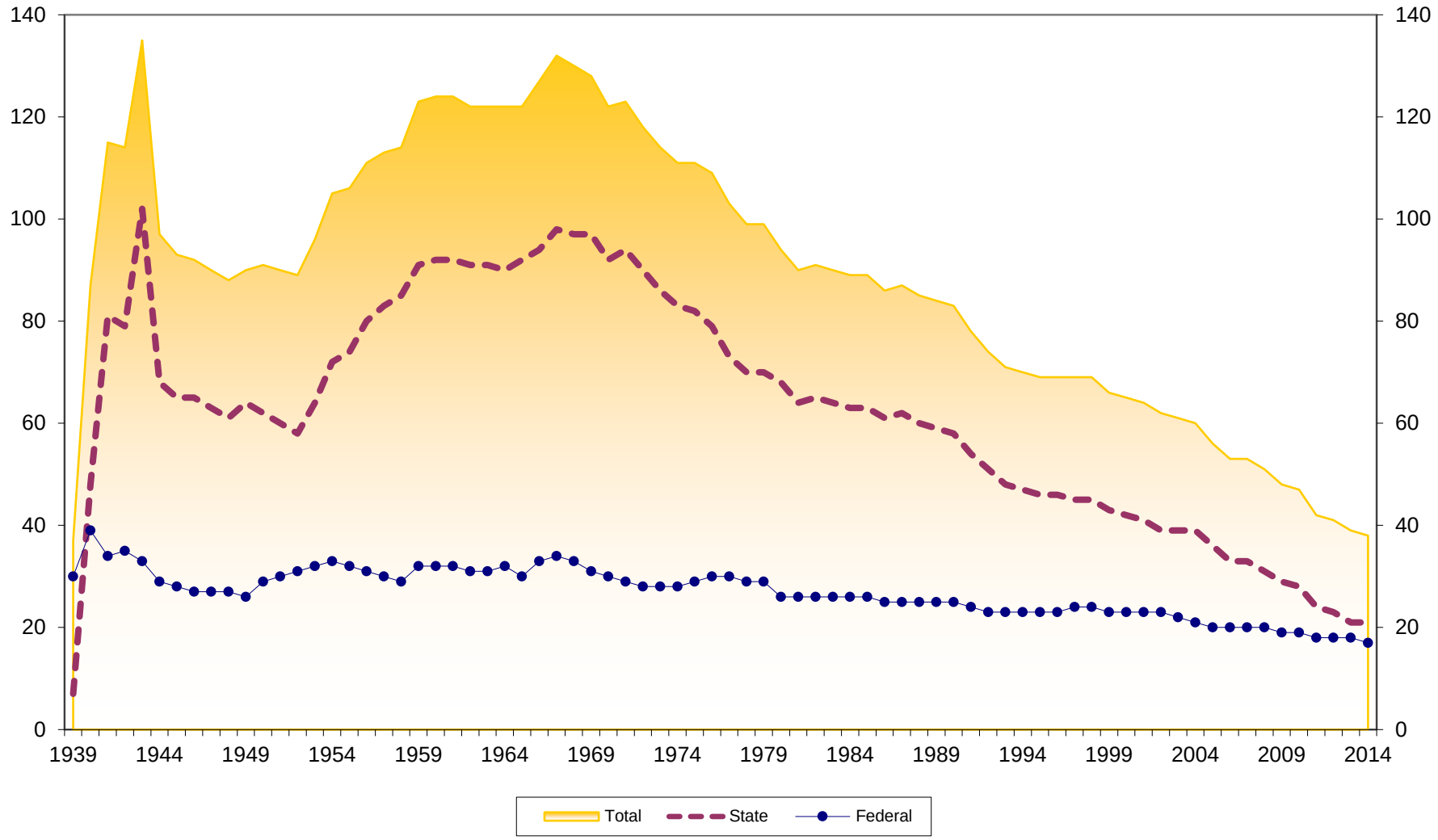

Number of Memberships at North Dakota Credit Unions
1939-2014

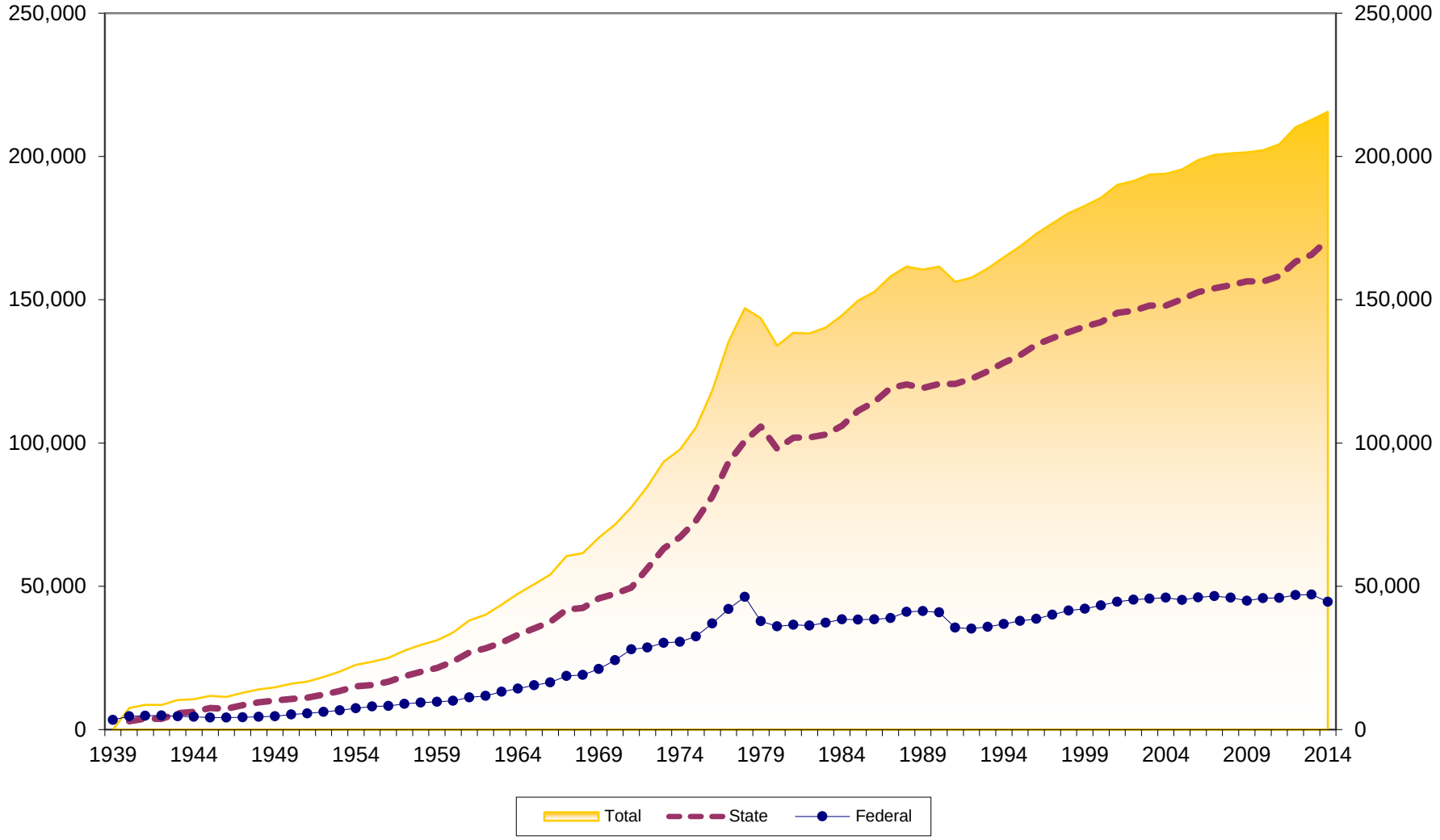

Membership Growth at North Dakota Credit Unions
1940-2014

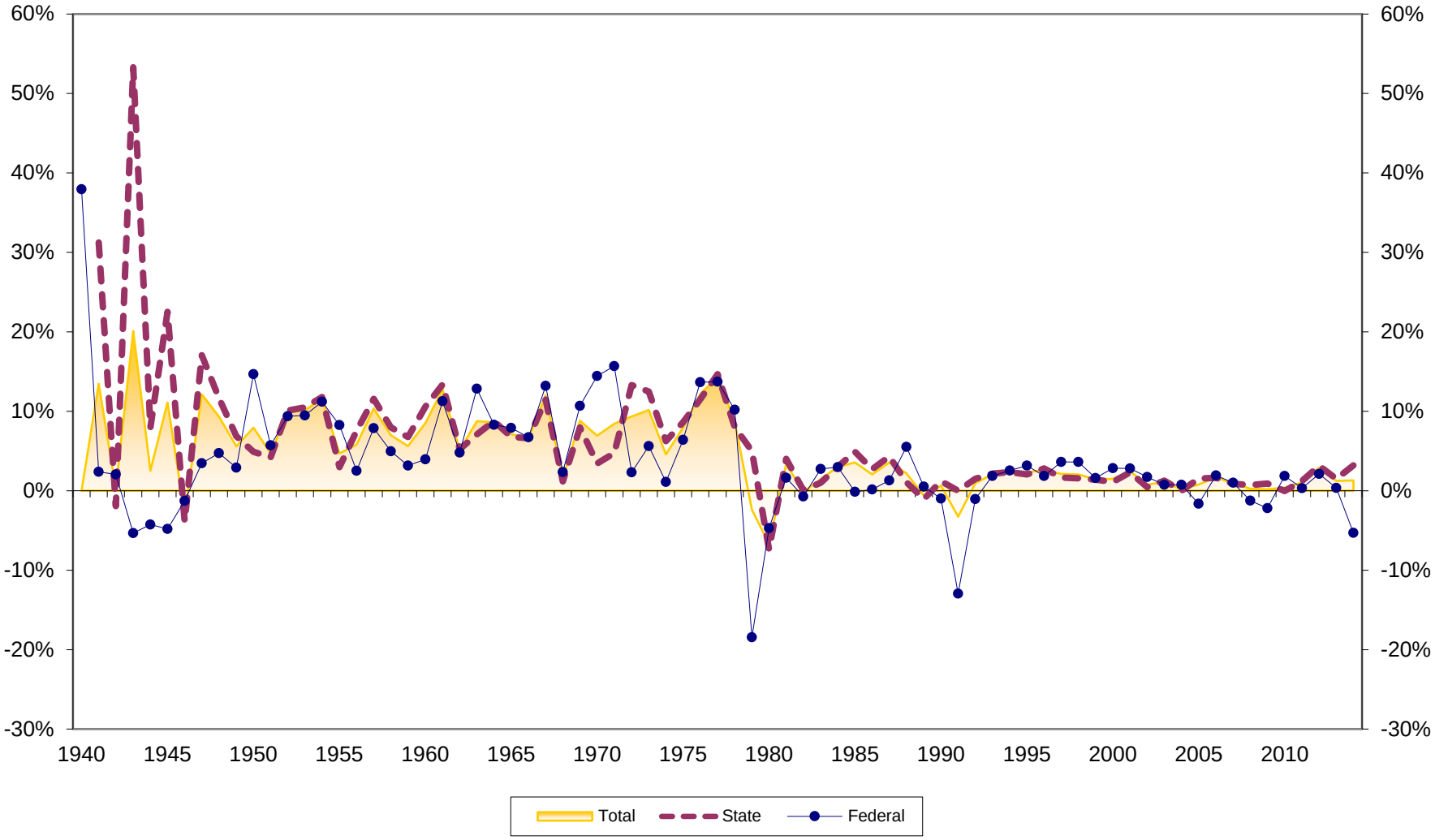

Assets at North Dakota Credit Unions (in $Millions)
1939-2014

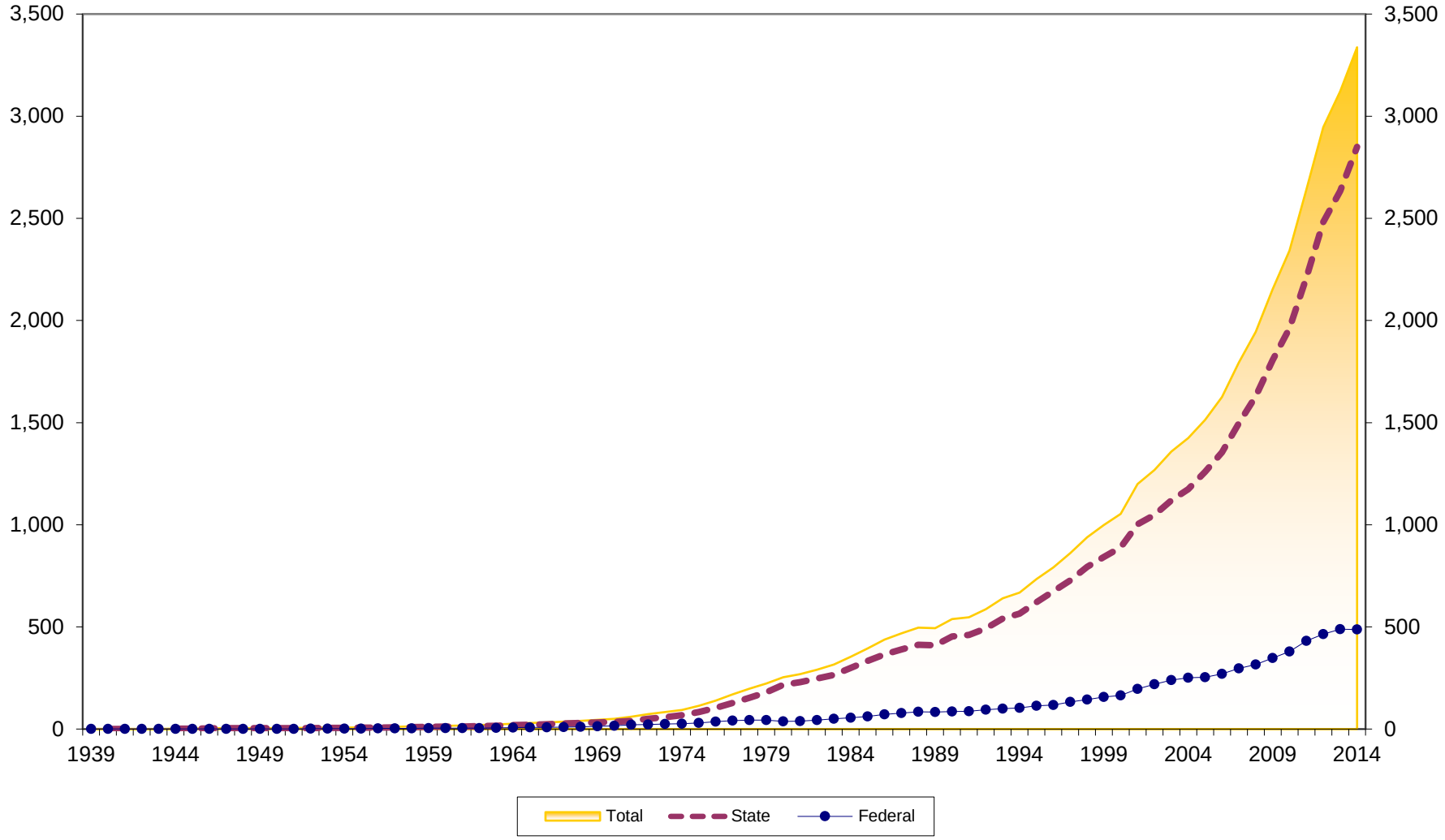

Asset Growth at North Dakota Credit Unions
1940-2014

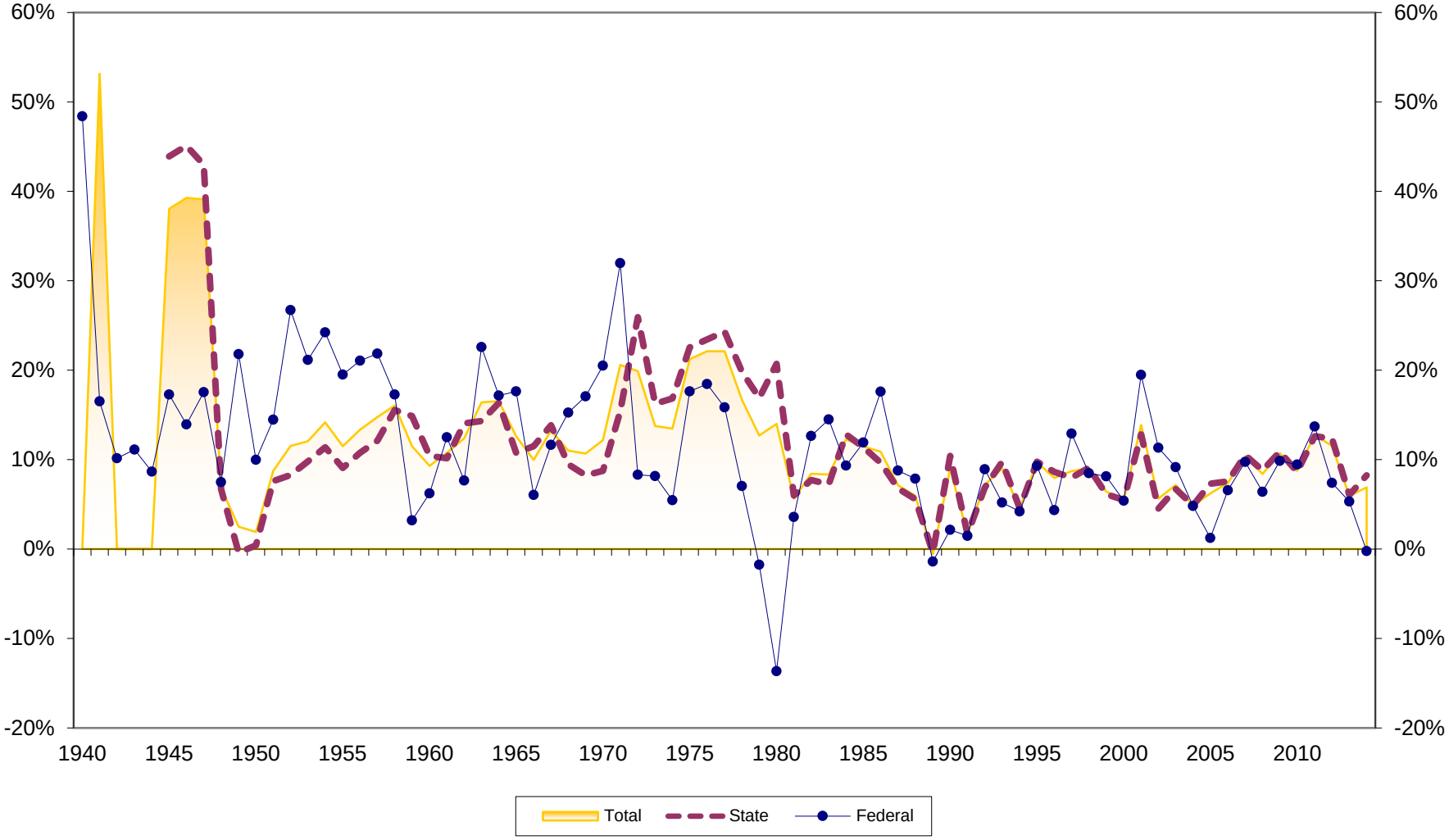

Savings Growth at North Dakota Credit Unions
1940-2014

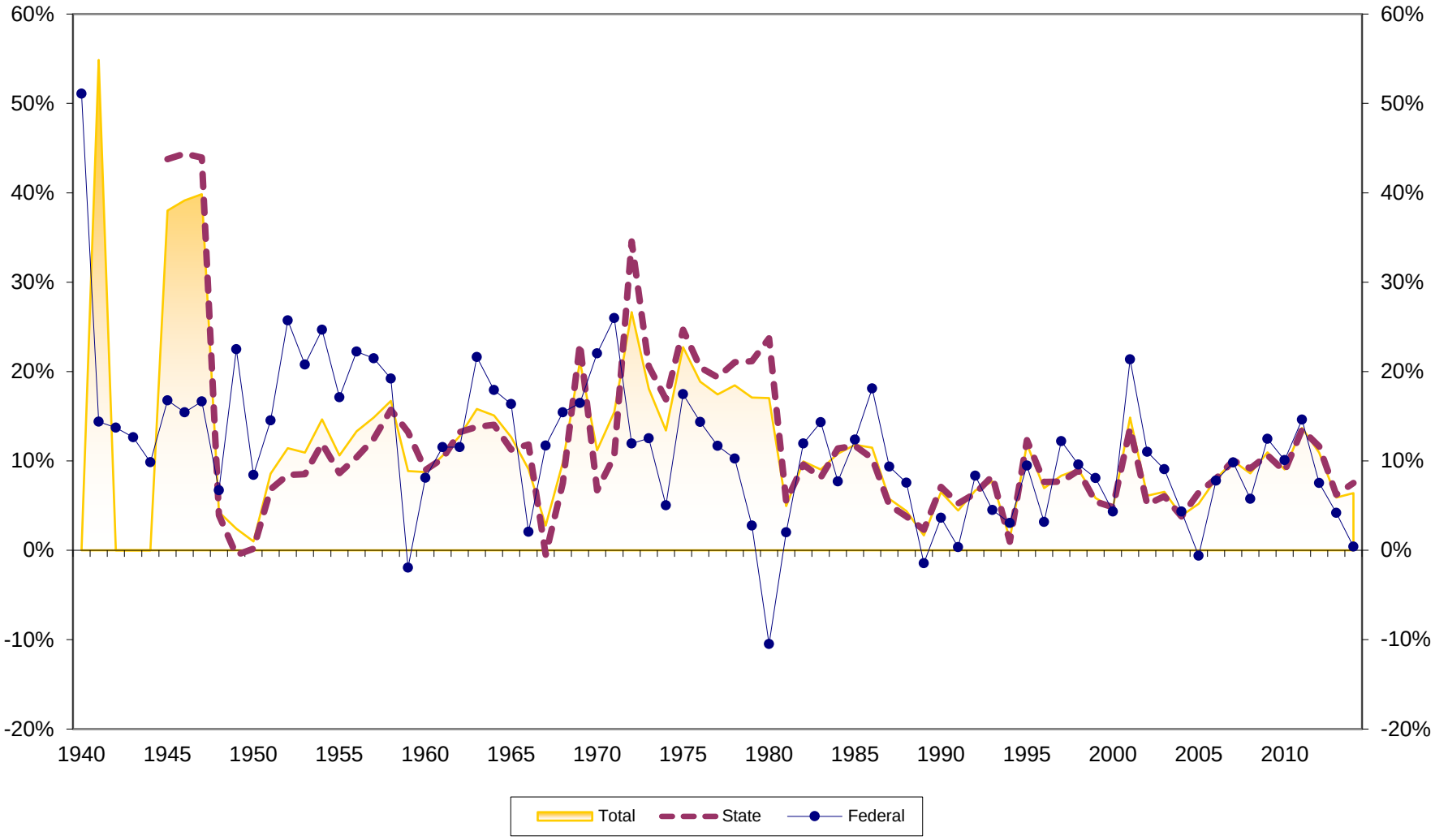

Loan Growth at North Dakota Credit Unions
1940-2014

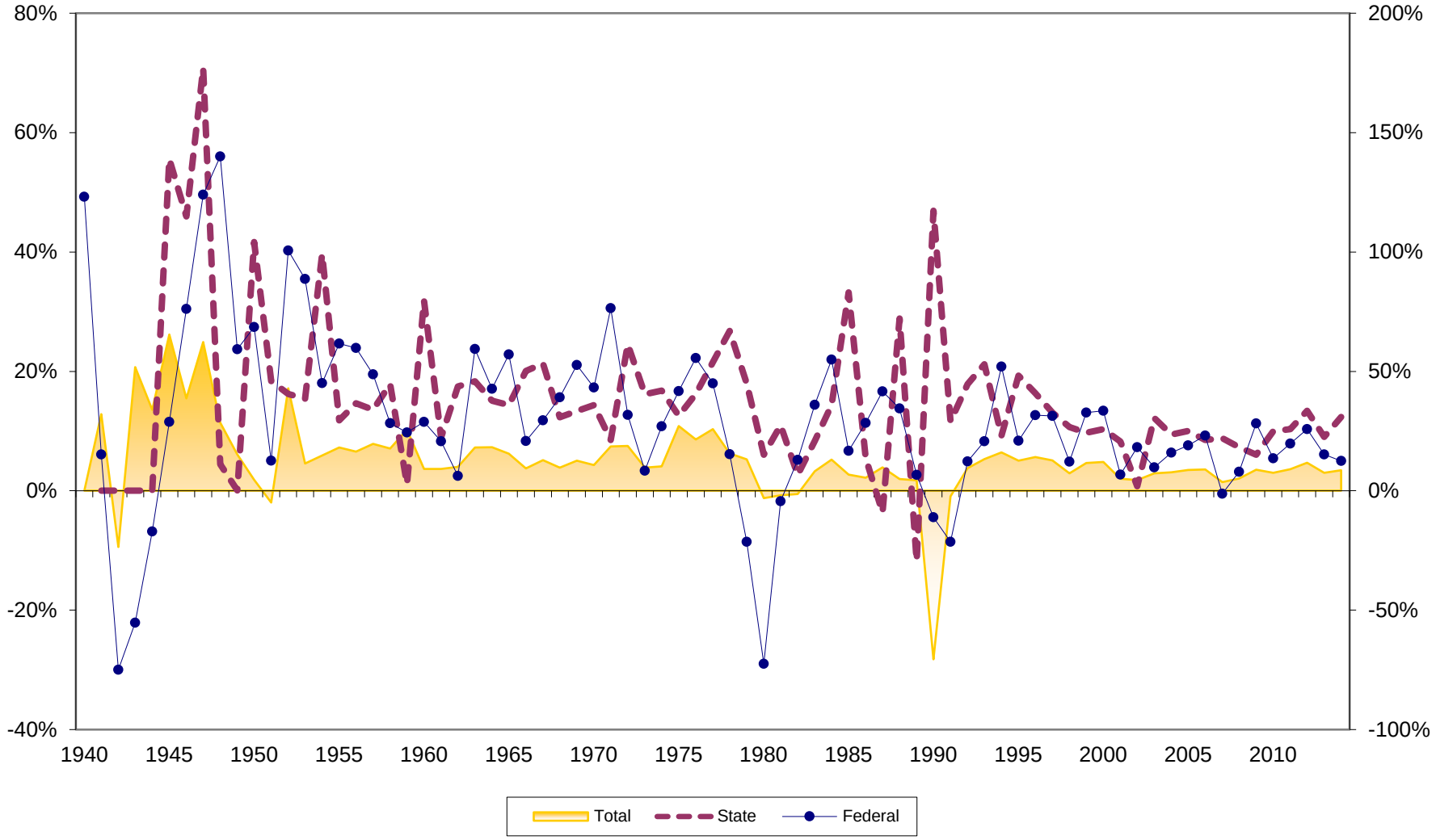

Loans to Savings Ratio at North Dakota Credit Unions
1939-2014

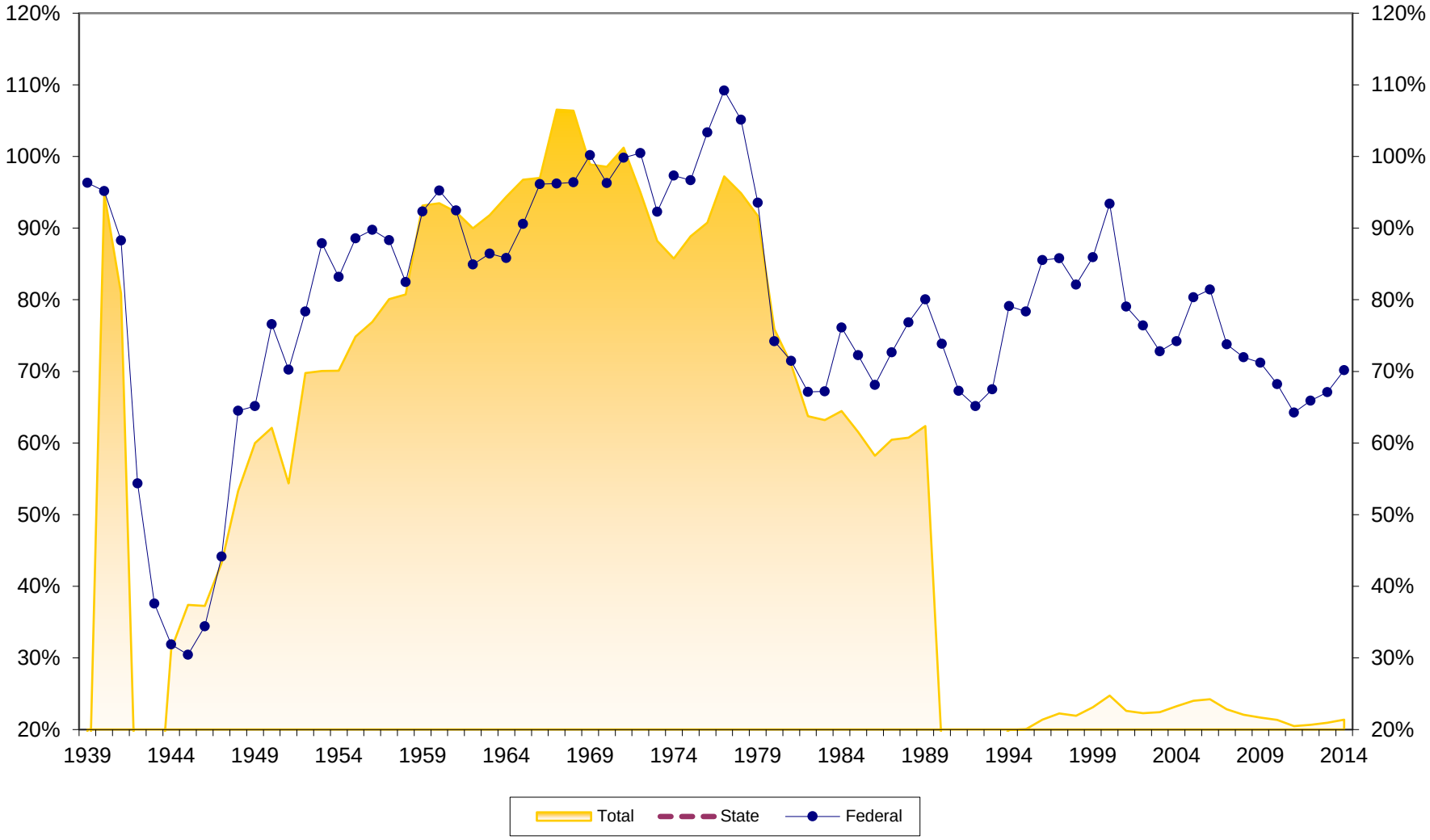

Savings to Assets at North Dakota Credit Unions
1939-2014

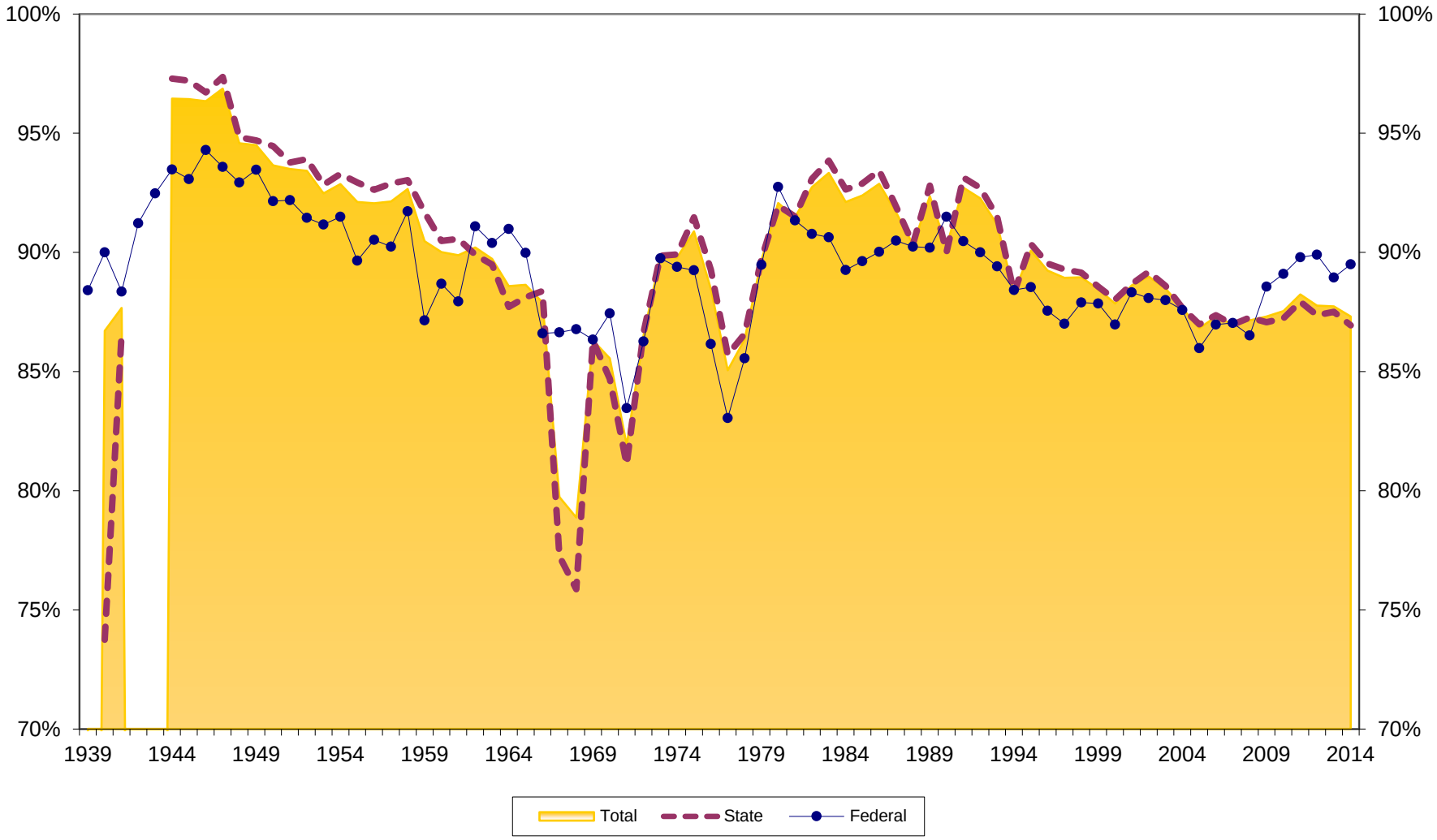

Reserves to Assets at North Dakota Credit Unions
1939-2014

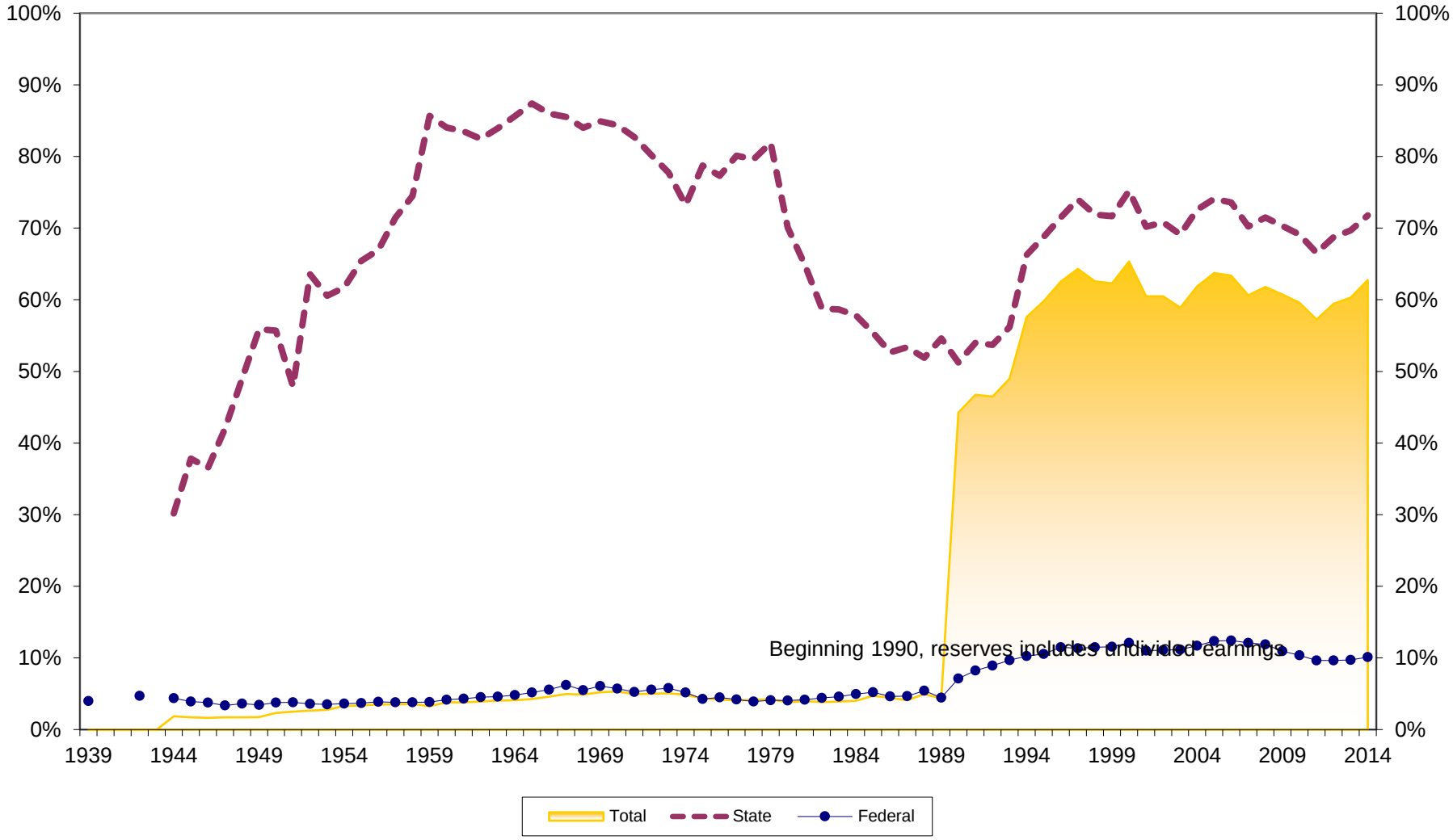

Loans to Assets at North Dakota Credit Unions
1939-2014

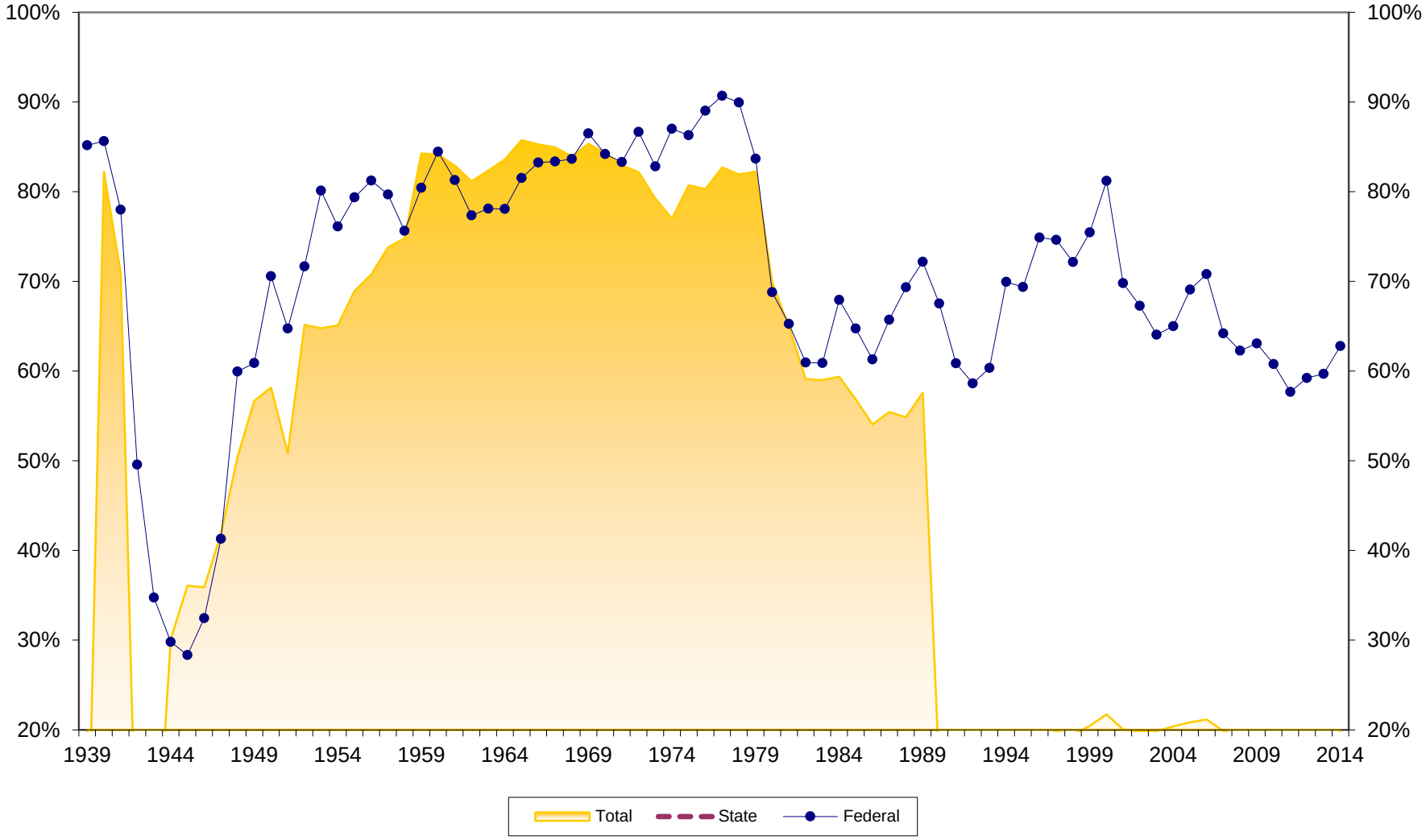
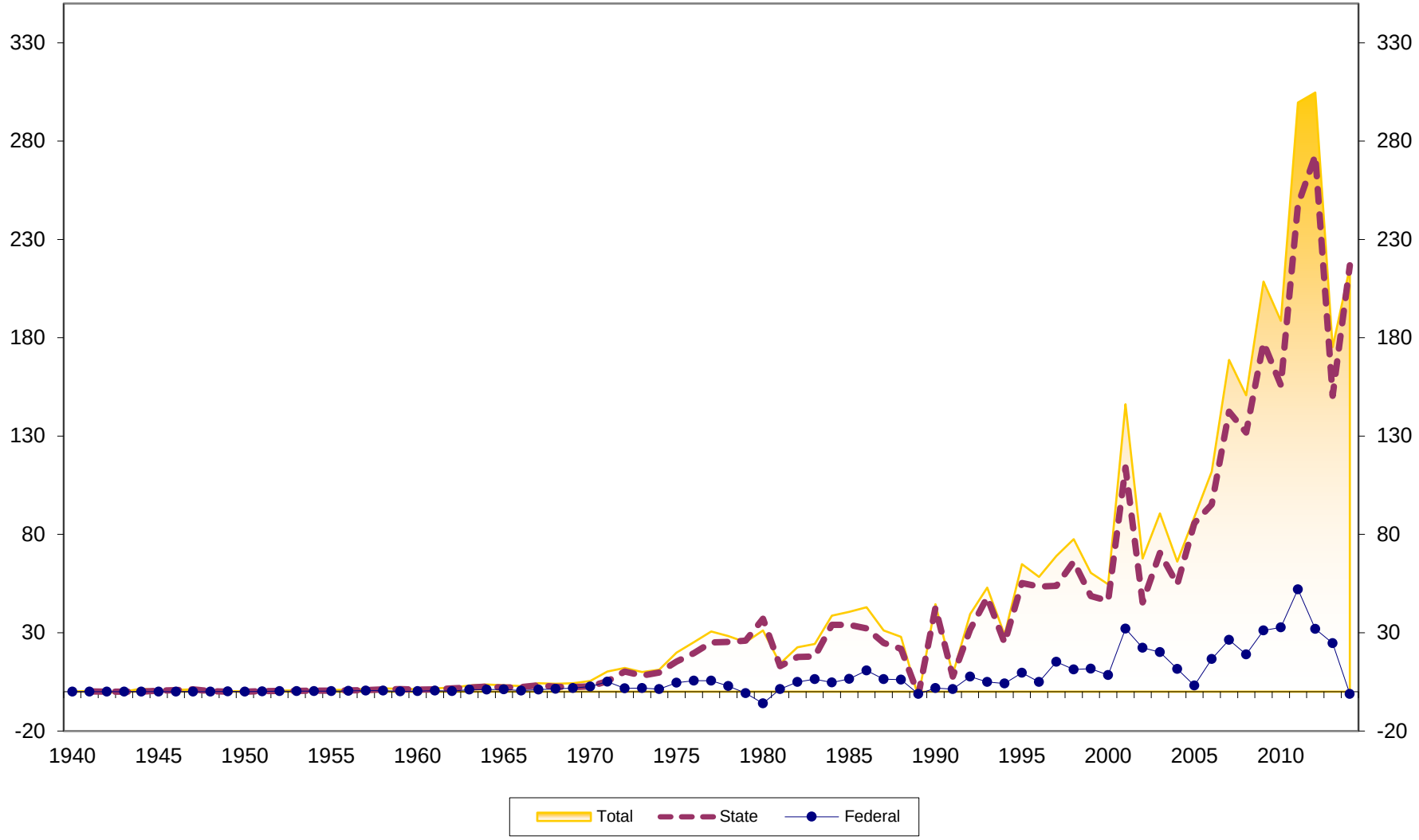
Dollar Asset Growth at North Dakota Credit Unions (in $Millions)
1940-2014